

Belmont Middle and High School

2023 Youth Risk Behavior Survey (YRBS)



Data Highlights



Building Strength, Hope & Resiliency

Belmont Wellness Coalition Presenters

- Lisa Gibalerio
- Maeve Kennelly
- Wendy Conroy
- Chantal Hoff
- Eda Galvez

MPH, Public Health Educator
Prevention Specialist
MPH, Coalition Chair
MPH, Evaluator
BHS Sophomore, SMHA

MIDDLESEX COUNTY COMMUNITIES PARTICIPATING IN YRBS ("MIDDLESEX LEAGUE")

- Arlington
- Belmont
- Burlington
- Melrose

- Reading
- Stoneham
- Wakefield
- Wilmington

- Winchester
- Woburn
- Watertown

And now for Belmont's 2023 results...

COUNT OF SURVEY RESPONSES

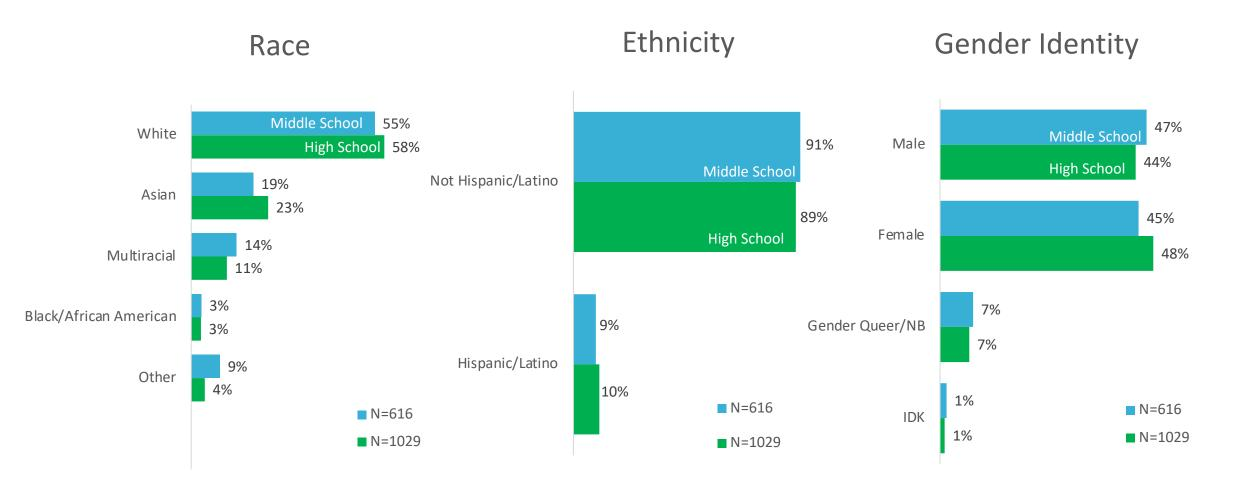
Middle School

Grade	Responses
7 th	278
8 th	338
Total	616

High School

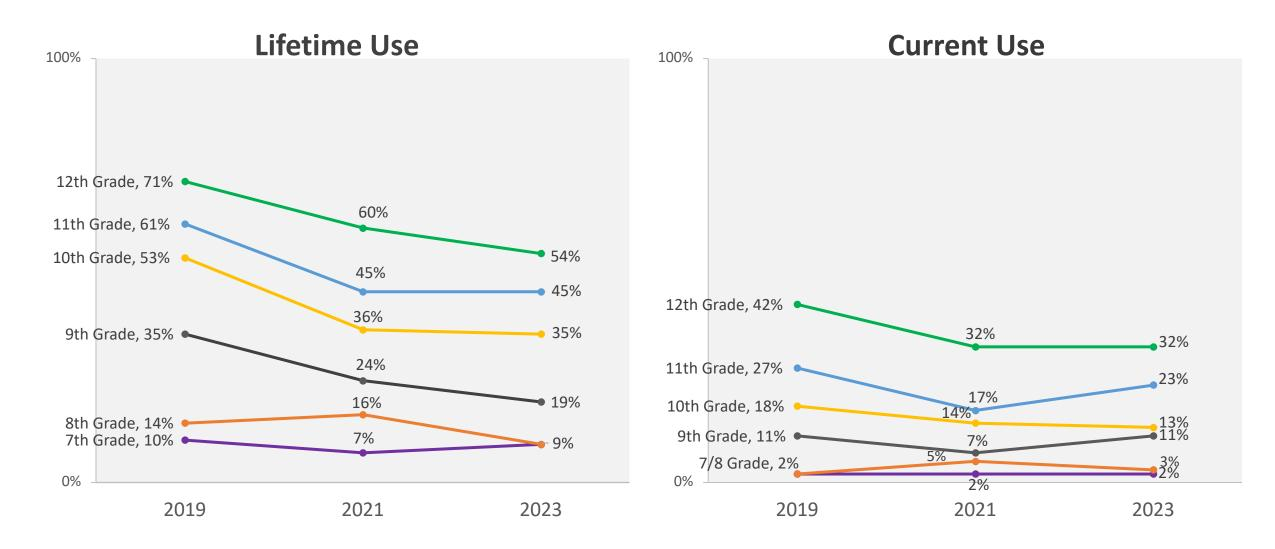
Grade	Responses
9 th	320
10 th	292
11 th	225
12 th	192
Total	1029

RESPONDENT DEMOGRAPHICS

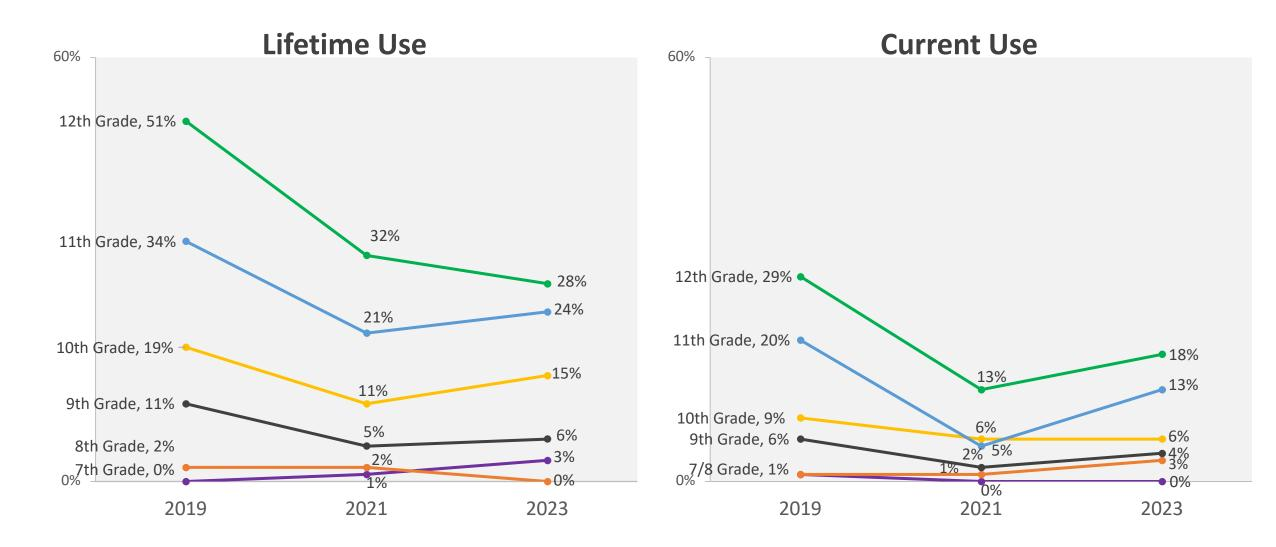




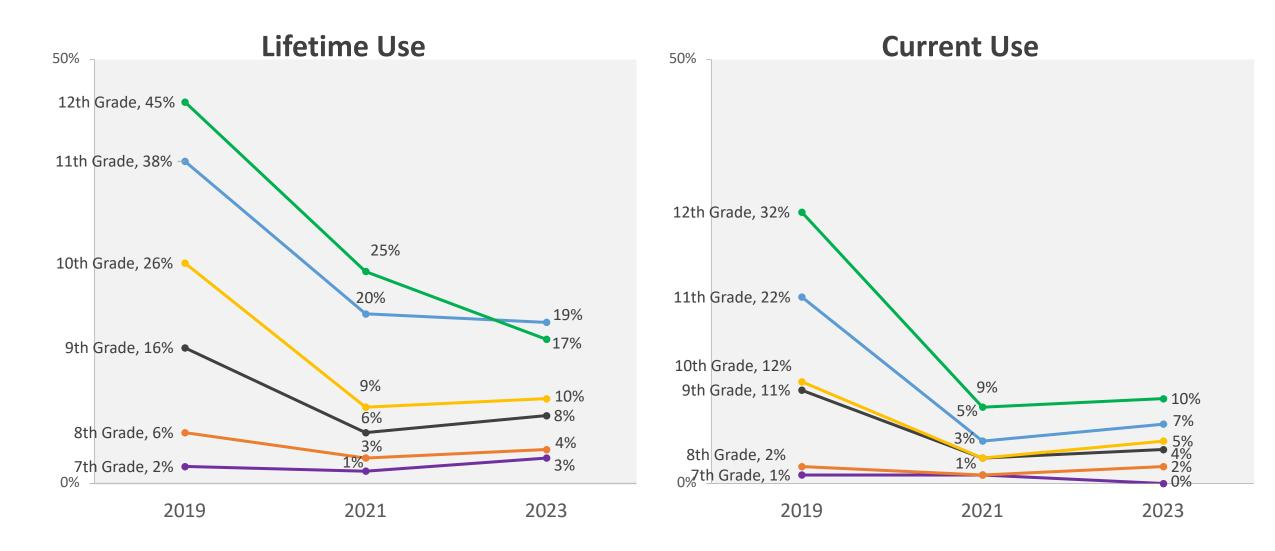
ALCOHOL USE by grade



MARIJUANA USE by grade



ELECTRONIC VAPOR USE by grade



STUDENT *PERCEPTION* **OF RISK/HARM** by grade

Dif.

		Va	ping		Reg	gular Al	cohol U	se
	2019	2021	2023	Dif.	2019	2021	2023	Dif
7 th Grade		95%	84%		83%	81%	73%	
8 th Grade		89%	89%		88%	84%	80%	
9 th Grade	78%	85%	85%		81%	83%	74%	
10 th Grade	74%	88%	80%	▼	79%	80%	77%	V
11 th Grade	71%	83%	85%		80%	80%	74%	
12 th Grade	71%	82%	88%		81%	81%	73%	

Marijuana Use

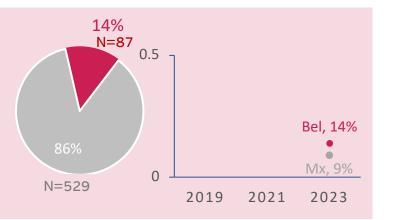
2019	2021	2023	Dif.
78%	88%	76%	
72%	75%	77%	
65%	60%	68%	
53%	56%	57%	
38%	47%	46%	
32%	44%	43%	



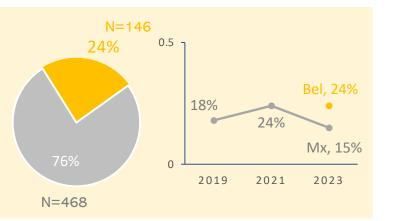
Self-Harm/Stress/Depression/Suicide
 Mental Health by grade
 Mental Health by gender identity
 Ranking of Stressors
 Coping Strategy

MENTAL HEALTH ISSUES Middle School

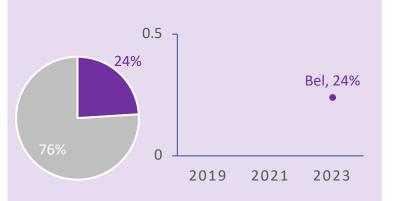
Self-harm*



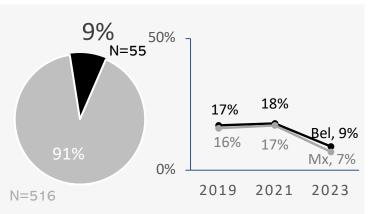
Depression*



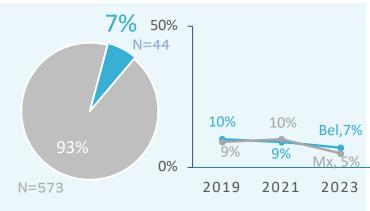
Experience Anxiety**



Consider Suicide

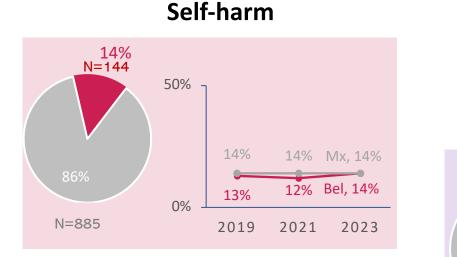


Made a Suicide Plan

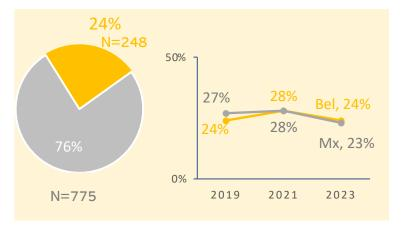


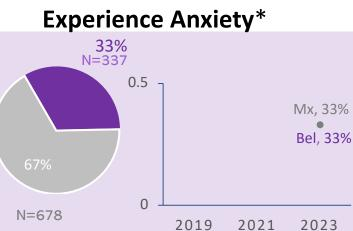
*Belmont asked for the first time in 2023; no trend data available ** No Middlesex data available

MENTAL HEALTH ISSUES High School

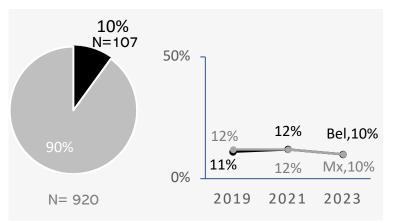


Depression

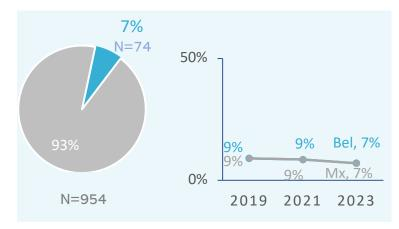




Consider Suicide



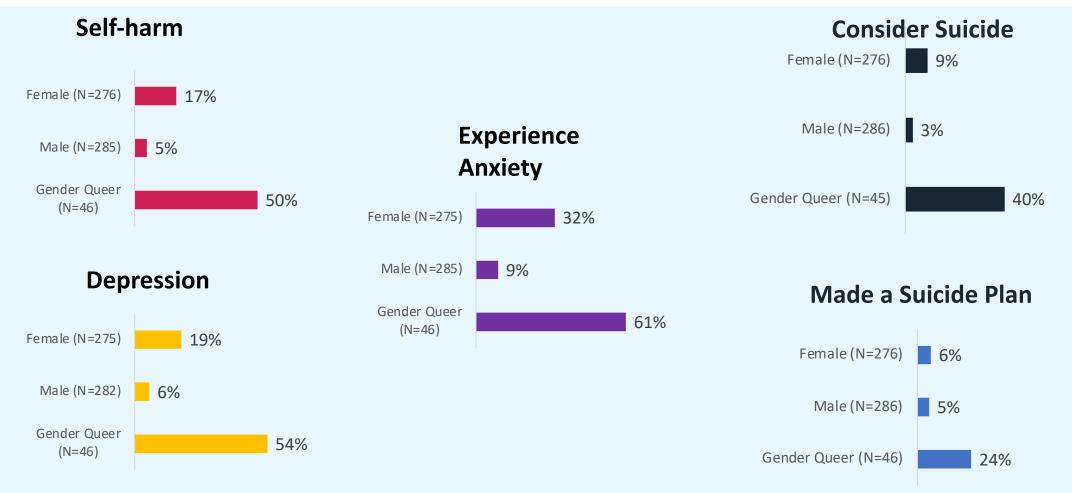
Made a Suicide Plan



*Asked for the first time in 2023; no trend data available

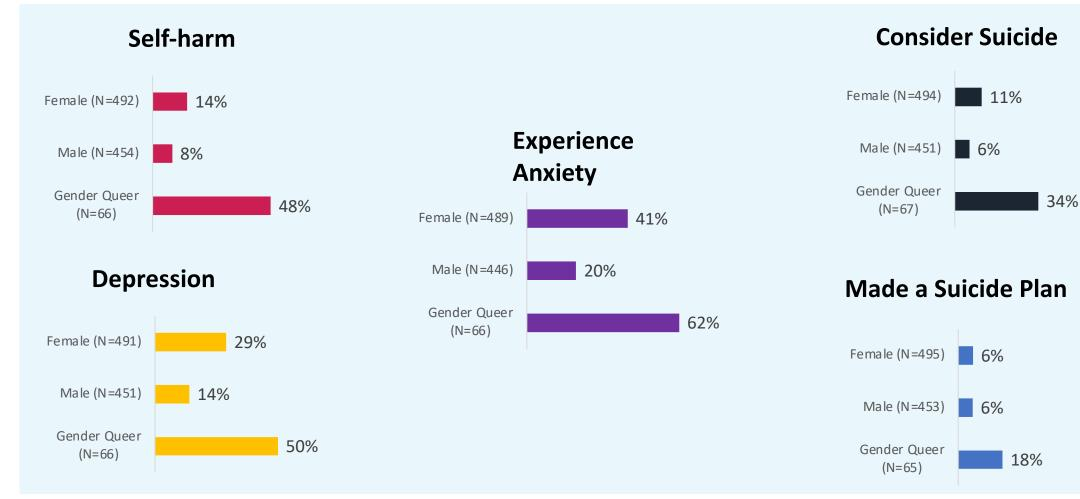
MENTAL HEALTH ISSUES by gender identity

Middle School



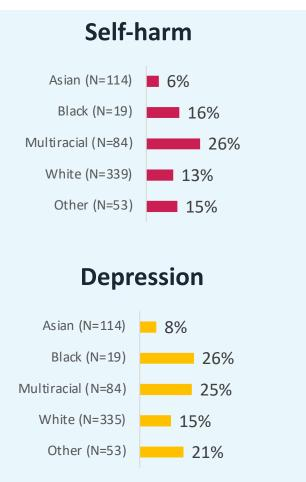
MENTAL HEALTH ISSUES by gender identity

High School




MENTAL HEALTH ISSUES by race

Middle School




Experience
AnxietyAsian (N=115)14%Black (N=19)32%Multiracial (N=84)32%White (N=369)22%Other (N=53)34%

Consider Suicide




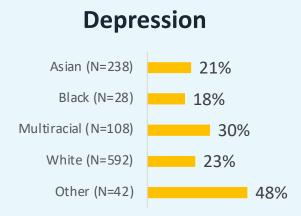
Made a Suicide Plan




MENTAL HEALTH ISSUES by race


High School








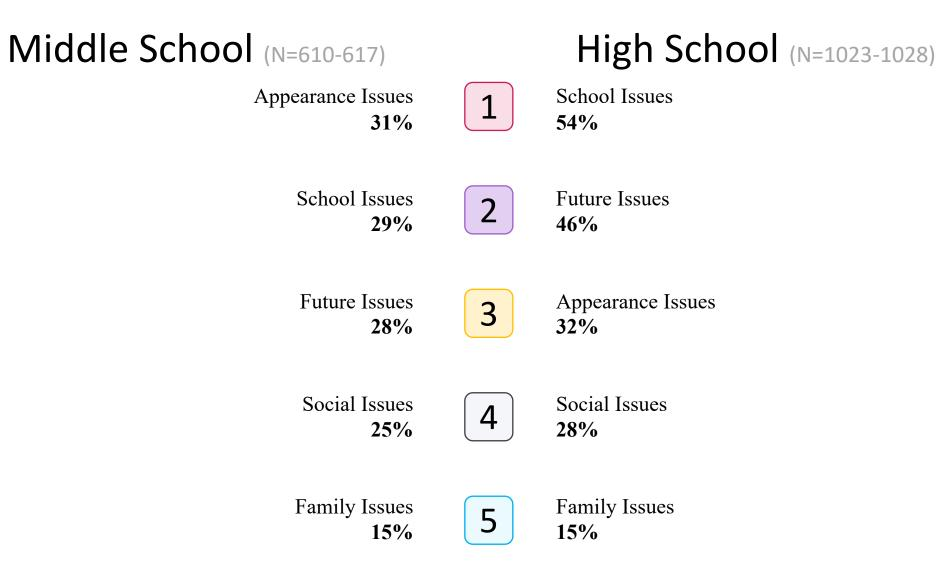
Consider Suicide



Made a Suicide Plan

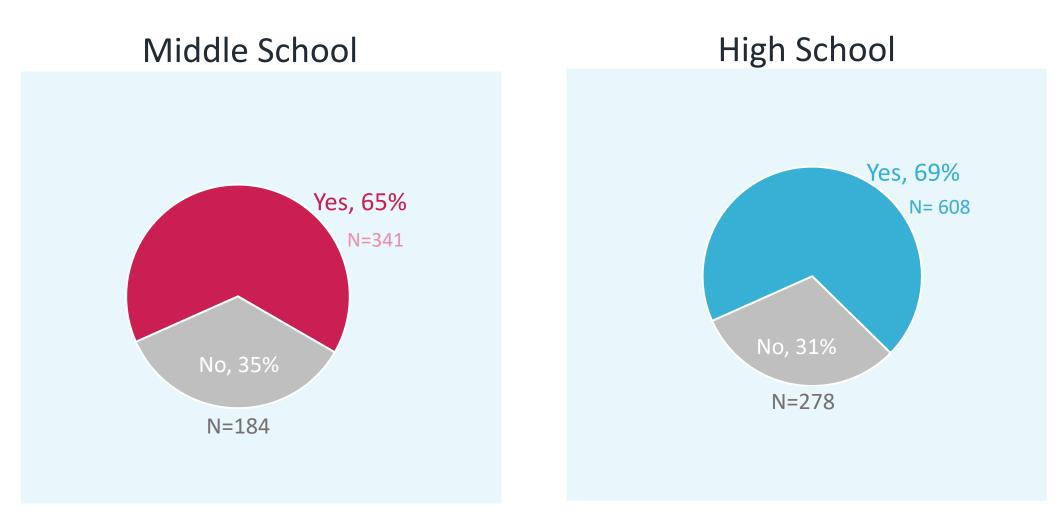


RANKING OF STRESSORS



COPING STRATEGY

Do you have a healthy activity/behavior to help relieve stress?



BULLYING

Bullying by race

Bullying by gender identity

Bullying by grade

Bullied on school / electronically

EXPERIENCES OF BULLYING by grade

Bullied on School Property

	2023*	Mx 2023
7 th Grade	14%	42%
8 th Grade	16%	57%

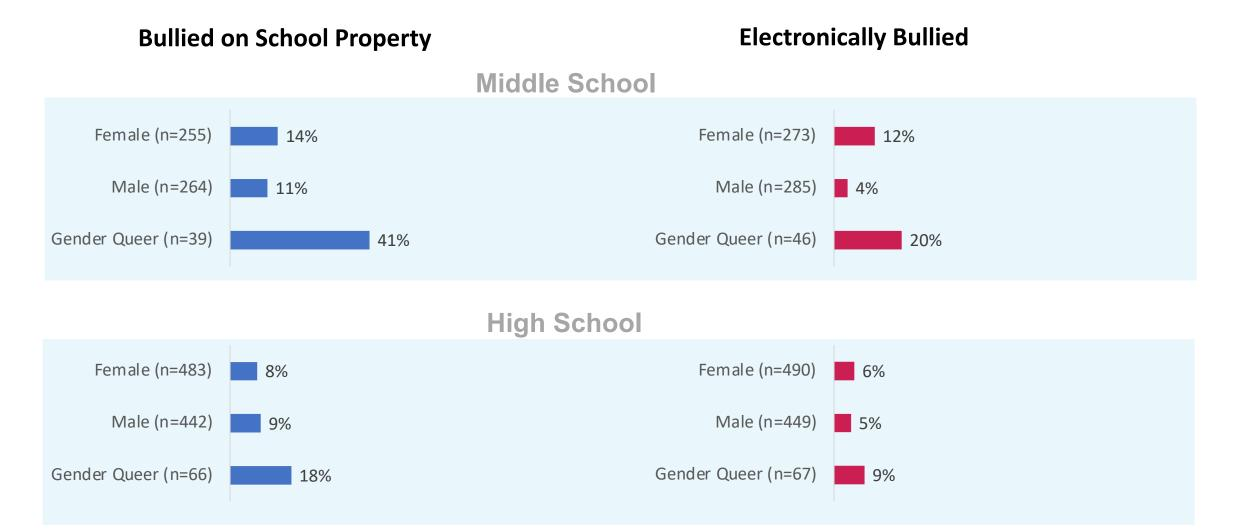
Electronically Bullied

2023*	Mx 2023
7%	45%
11%	55%

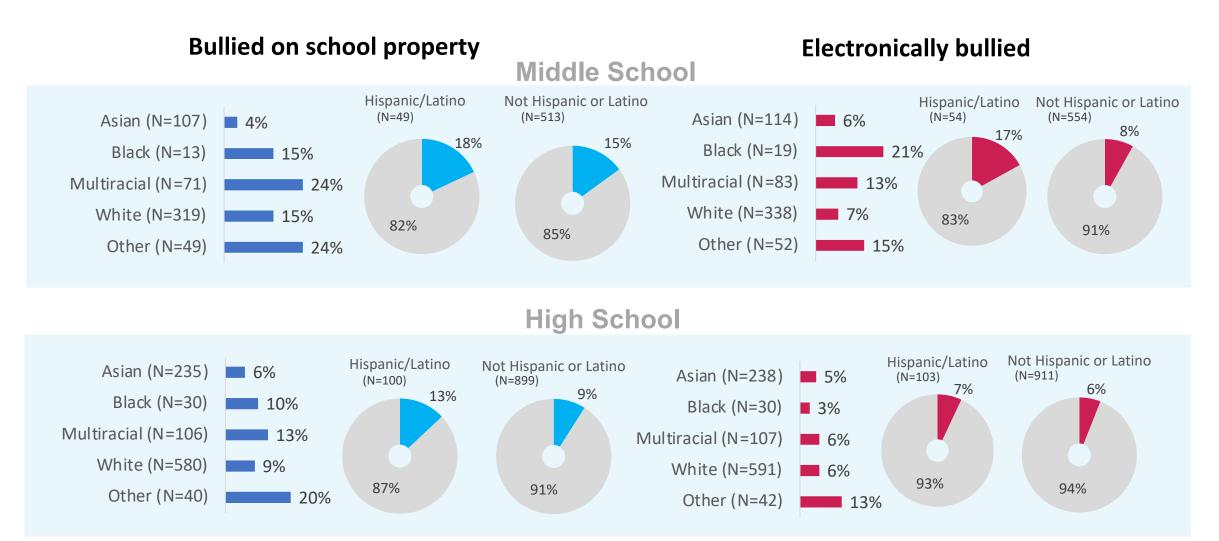
	2019	2021	2023	Dif.	Mx 2023
9 th Grade	15%	4%	3%	▼	31%
10 th Grade	9%	4%	7%		29%
11 th Grade	11%	3%	12%		22%
12 th Grade	10%	3%	12%		19%


*For 7th & 8th graders, the wording of the bullying questions changed, so direct comparisons to previous years are not available.

EXPERIENCES OF BULLYING by gender identity



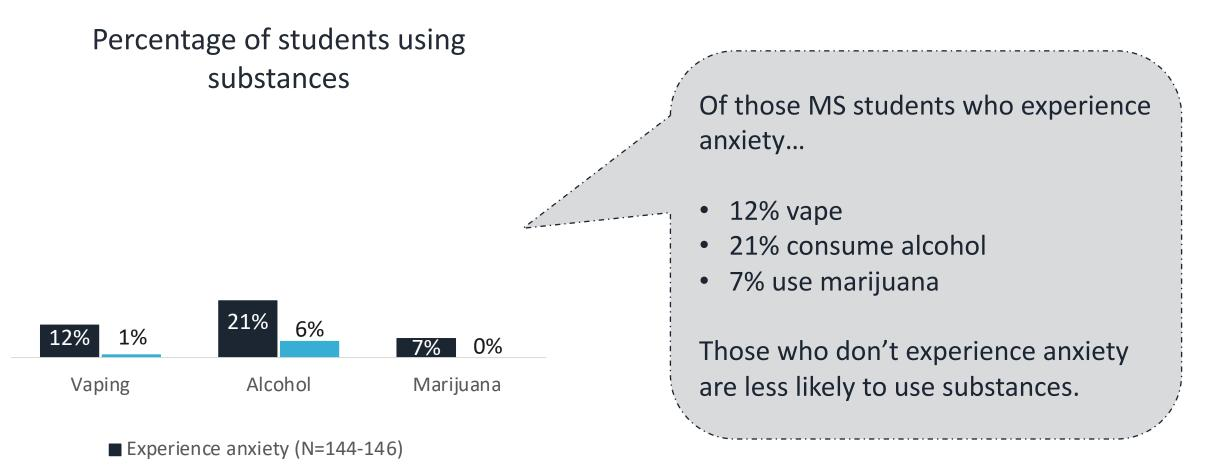
EXPERIENCES OF BULLYING by race and ethnicity





Lifetime substance use among students who experience anxiety

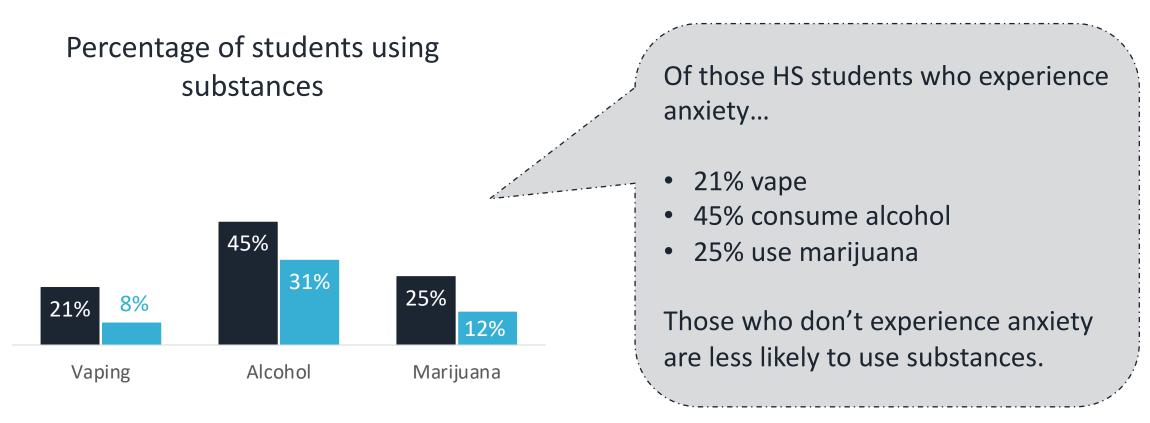
Middle School



Not experiencing anxiety (N=467-468)

Lifetime substance use among students who experience anxiety

High School

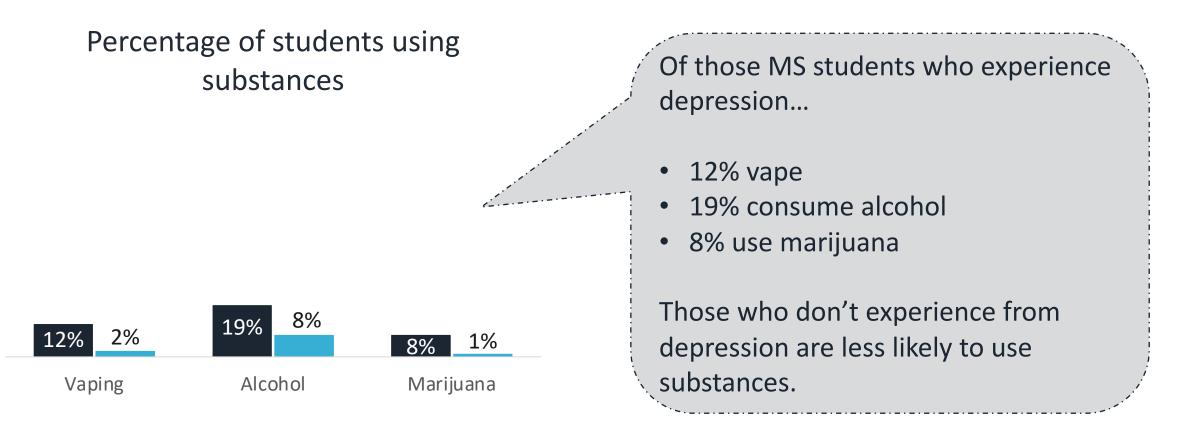


[■] Experience anxiety (N=336)

Not experiencing anxiety (N=674-676)

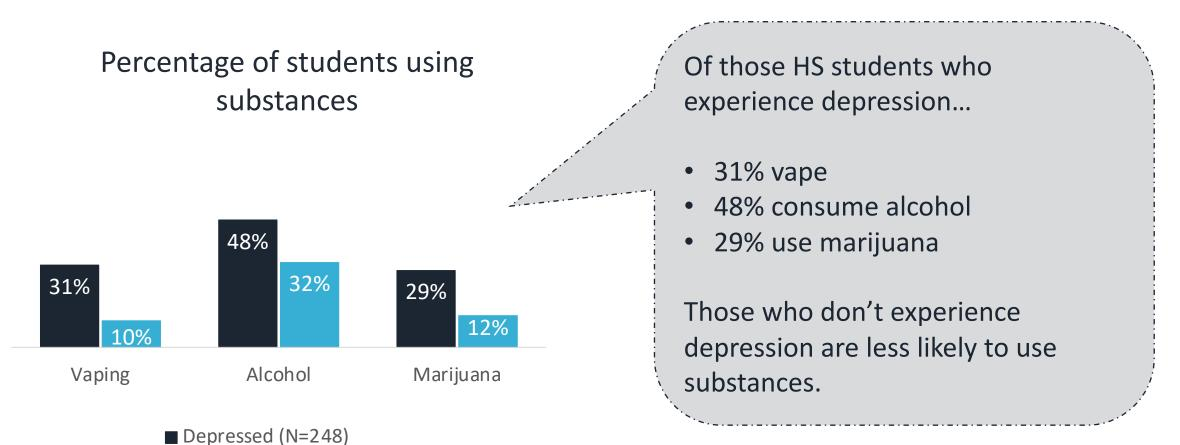
Lifetime substance use among students who experience depression

Middle School



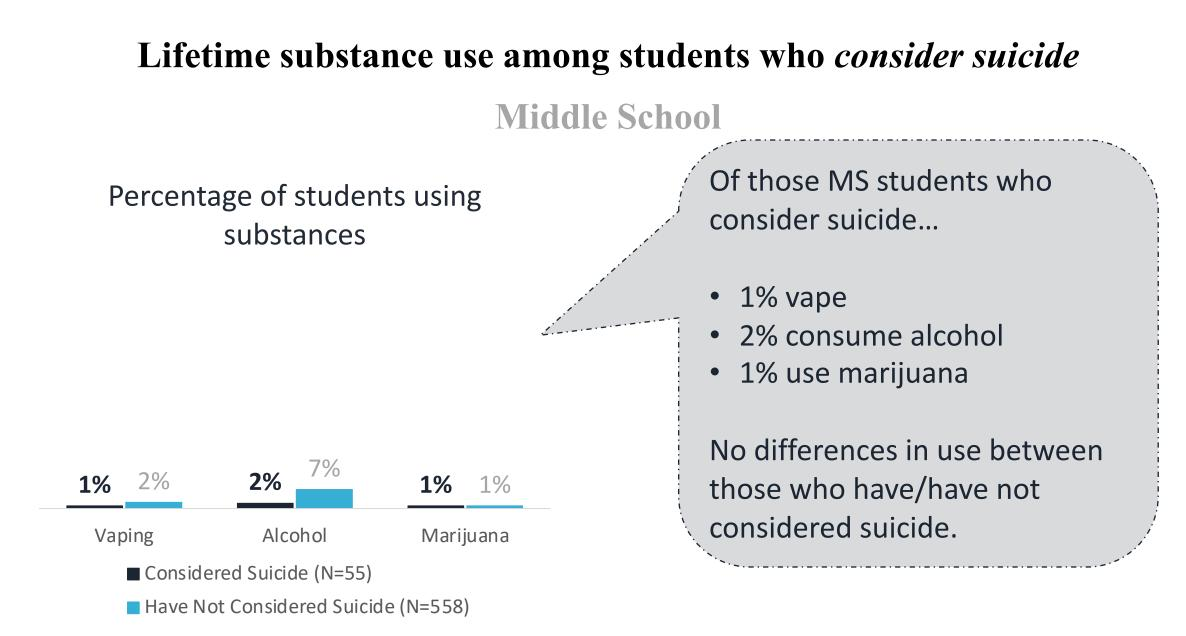
Lifetime substance use among students who experience depression

High School

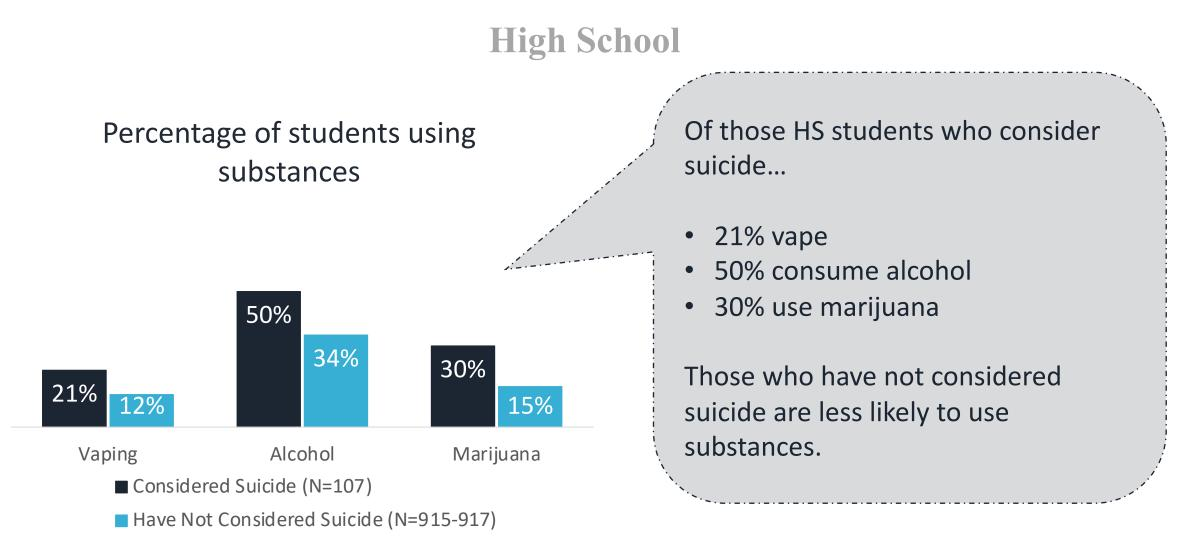


Not depressed (N=770-772)

28



Lifetime substance use among students who consider suicide



KEY TAKEAWAYS: SUBSTANCE USE

Overall ...

- Lifetime Substance Use is *decreasing* across all grade levels
- Current Substance Use is beginning to *level off* across all grades
- Alcohol is consistently considered the *least risky* substance by all grades
- Current middle school students are perceiving vaping as *more risky* than previous cohorts of middle school students

KEY TAKEAWAYS: MENTAL HEALTH

Overall ...

- Experiences of anxiety, depression, and/or considering suicide are associated with *increased substance use* (alcohol, marijuana, and vaping) for middle and high school students.
- Genderqueer, black and multiracial students have *higher rates* of mental health issues, substance use, and experiences of bullying across both middle and high school.
- Mental health problems among high school students *remain fairly level* with time, and are generally comparable to the mental health rates across the Middlesex region.

NEXT STEPS

- Take some time to absorb the data.
- Let's meet again to explore how the data might be used to best support students.

Have more questions? Please contact:

Lisa Gibaleriolisa_gibalerio@waysideyouth.orgMaeve Kennellymaeve_kennelly@waysideyouth.org

Questions/Discussion